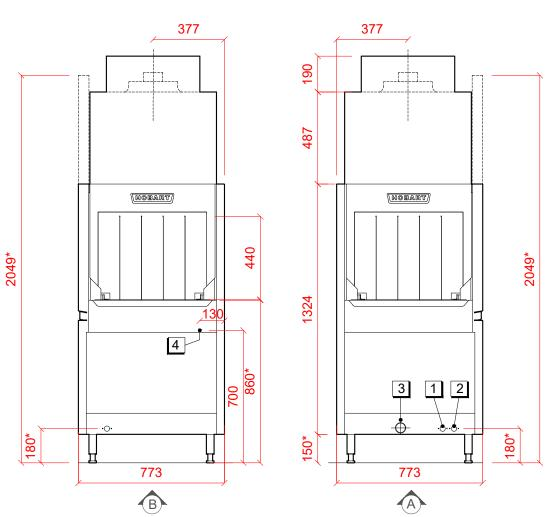
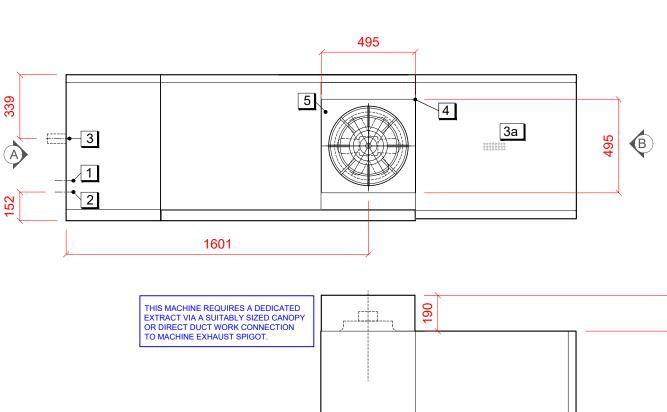


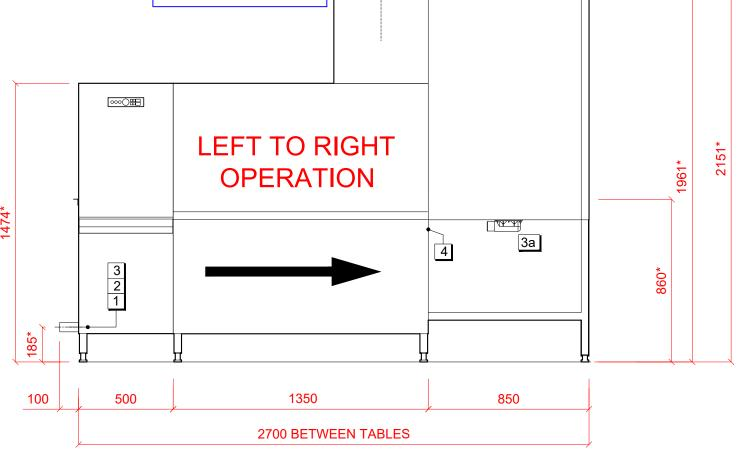
Rack Type Dishwasher with Drier (Hot Feed)

CN-E-A CDS









	② Water for tank fill	Main machine drain	4 Electric Loading	Extract requirements	Notes
3/4" B.S.P. 50°C 1.5 BAR MIN TO 6.0 BAR MAX. MAX HARDNESS 8° CLARK. USAGE 150 LITRES PER HOUR.	TILLING WITH WATER AT LESS THAN 50 C	MAIN MACHINE: GRAVITY DRAIN 50mm INSIDE DIAMETER PEAK FLOW RATE 55 LITRES/MINUTE Drier Drain	400/50/3 + N + E 27.8kW FUSE AT 50amps/PHASE	DISCHARGING 280m3/hr AT 44°C-46°C AND 95% rf.	CLASS 'AA' AIR GAP FITTED AS STANDARD. HEIGHTS MARKED * REPRESENT ±25mm. MINIMUM CLEARANCE FROM REAR WALL 44mm.
	WILL INCREASE INITIAL HEAT UP AND RECOVERY TIMES.	1.5" B.S.P.			
PLOT SCALE: 1:20 @A3					